UR18650ZM2 Data Sheet

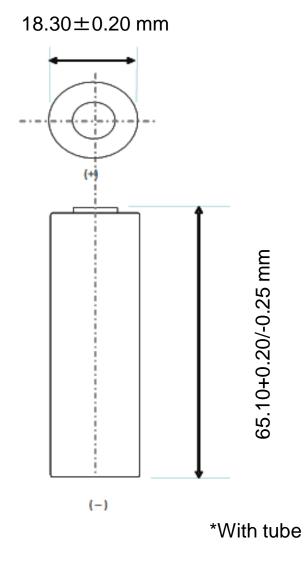
Apr. 2018

Automotive & Industrial Systems Company of Panasonic Group Rechargeable Battery Business Division, SANYO Electric Co., Ltd.

Item			Specifications	Notes
Rated Capacity			2420mAh	0.49A(0.2C) discharge at 20℃
Capacity	Minimum		2470mAh	0.49A(0.2C) discharge at 25℃
		Typical	2550mAh	Reference only 0.49A(0.2C) discharge at 25℃
Nominal Voltage			3.6V	0.49A(0.2C) discharge
Discharge End Voltage			2.5V	
			1.24A(0.5C)	10∼+45℃
Charging Current (Std.)		0.62A(0.25C)	0~+10℃	
Charging Voltage			4.20±0.03V	
Charging Cut Current			49mA(1/50C)	
Continuous Discharge Current (Max.)			8.0A	0~+40℃
Internal Resistance			less than 40mΩ	AC impedance 1 kHz
Weight			less than 46.4g	
Operating Tempera	iture	Charge	0~+45℃	
		Discharge	-20∼+60℃	
Storage	Less than 1 month		-20∼+50℃	Recoverable Capacity
Conditions	Less than 3 months		-20∼+40℃	
(Shipped Charge) SOC30%	Less than 1 year		-20∼+20℃	80%

^{*1}C=2470mAh

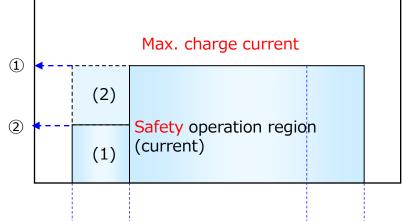






<For Performance>

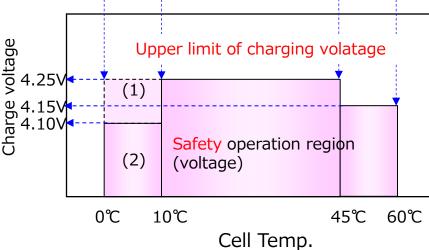
Temperature		charging voltage	charging current
0~10℃	(1)	4.20V	② 620mA
	(2)	4.05V	① 1240mA
10~45℃		4.20V	① 1240mA
45~60	$^{\circ}$	4.10V	① 1240mA

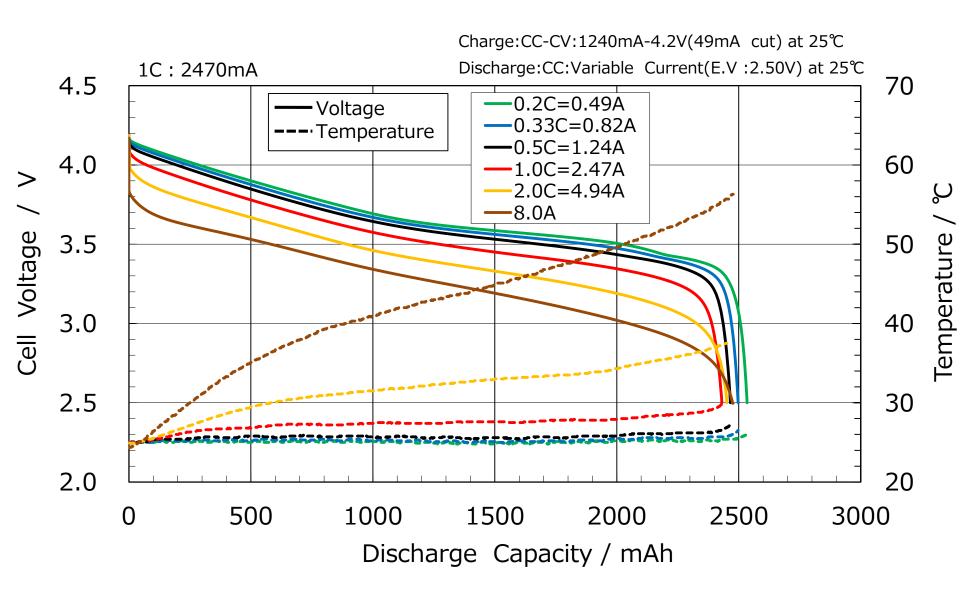


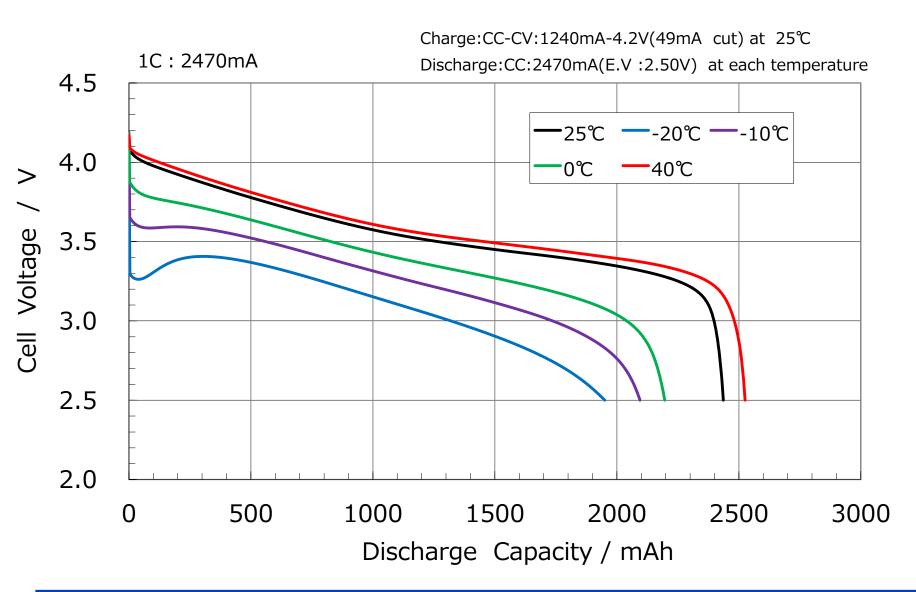
Charge current

<For safety>

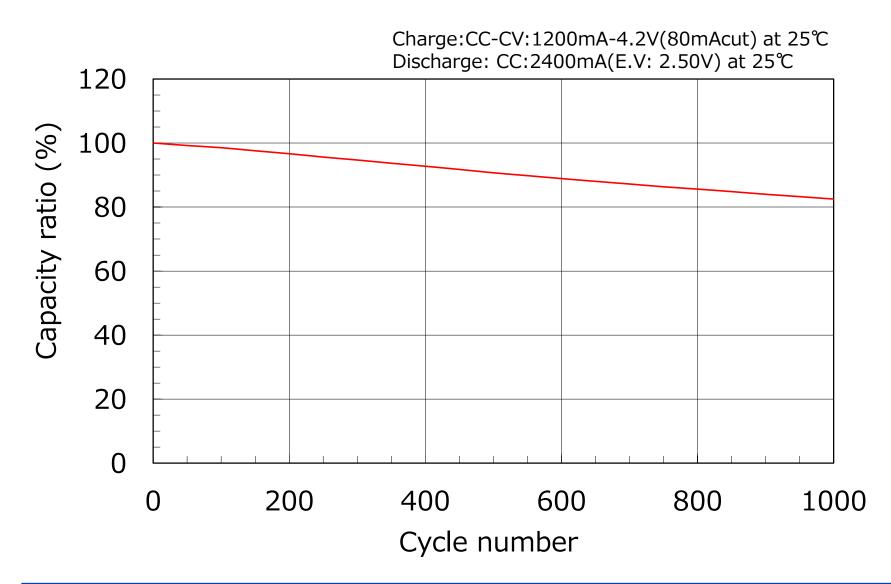
Tempera	ture	Upper limit of charging voltage	Maximum charging current
0~10℃	(1)	4.25V	② 1240mA
	(2)	4.10V	① 2470mA
10~45	${\mathbb C}$	4.25V	① 2470mA
45~60	$^{\circ}$	4.15V	① 2470mA

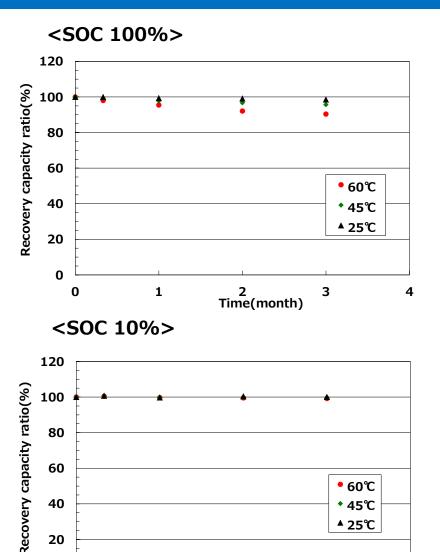








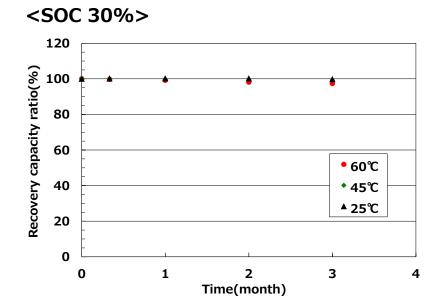




40

20

0



- <Test condition>
- -Charge:CC-CV:1200mA to Each SOC at 25℃
- -Storage: At each ambient temperature for each storage time
- -Recovery capacity measurement:
- Charge:CC-CV:1200mA-4.2V(80mAcut) at 25℃
- Discharge: CC:494mA(E.V: 2.50V) at 25℃

3

2 Time(month)

1

• 45℃ **▲** 25℃

Panasonic